Ensuring the sale of high quality, healthy & disease-free rams





2



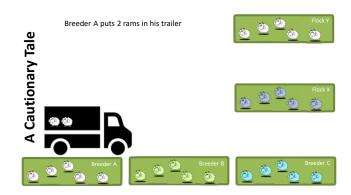
A Cautionary Tale CAUTIONARY TALES Vones by H. BELLO

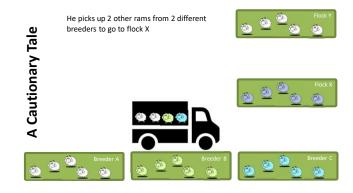
B.T.B.

"JIM who Ran away from his Nurse AND was Eaten by a LION!"



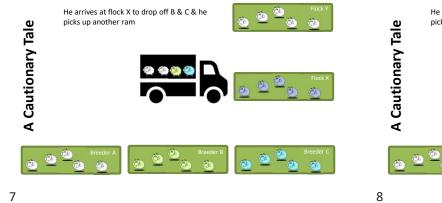
WARNING: Contains a Dangerous Beast and a Miserable End

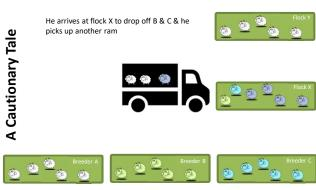




4

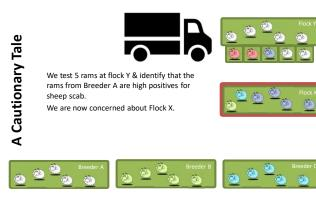
PL 1 14

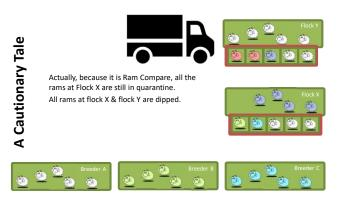


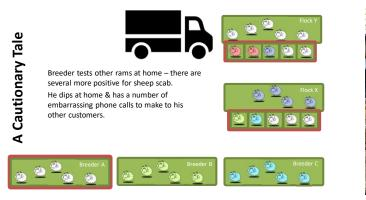




| / Tale            |   |          |                 |
|-------------------|---|----------|-----------------|
| ar                | He drives to flock Y to drop off three rams.<br>Because this is Ram Compare, they all go into<br>quarantine on arrival. |          |                 |
| . Cautionary Tale |   |          |                 |
| A<br>S            | Breeder A   | e eder B | eeder C eeder C |
| 10                |   |          |                 |









14

It is not just sheep scab!.... see vet comments

Overall skin condition:

Slight dermatitis Brisket sore

Rubbed knees

Warty prepuce

Mild scrotal mange

One slightly swollen Soft or swollen epididymis

Slightly soft – very soft Active maggots!

Active maggots!

Testicles:

# from Ram Compare

- Mouths/Body condition:
- Poor condition <2 or the opposite >4! Small ram
- Losing condition due to dental pain? Sharp incisors Central incisors widely spaced & poor BCS
- Slightly undershot

#### Feet/legs:

- Outer hoof hot, being treated Poor conformation of hoof
- Pus in heal
- Scald present in one or all hooves
  Corkscrew medial claw
- Active CODD!

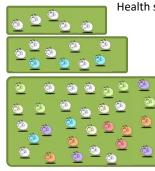
13

#### Key importance to your flock -

- Health Status know it, maintain it
- Risks consider them, reduce high risk activities
- Reputation maintain at all costs, transparency



15



Health status - be measured & evidence-based - maintain status & reduce risk

#### Which diseases?

- Lameness (footrot, CODD)
- Sheep scab
- Maedi Visna (MV)
- Johnes Disease (OJD)
- Caseous Lymphadenitis (CLA)
- Borders Disease
- OPA

Oflockhealthitd

16

## Maedi Visna (MV) - if not accredited, test for Ab by ELISA

- . MV is an insidious RNA retrovirus
  - ➢ Respiratory signs
  - Nervous signs (dragging a hind leg)
  - Mastitis & poor milk supply
- Prevalence in UK commercial flocks increasing.
- Once clinical signs are seen, half the flock has
- probably sero-converted.







- What can we do to reduce the risk?
- Within Ram Compare, we minimise risks -
- Rams isolated on arrival until health status known
- Treatment with quarantine drugs
- General examination Diagnostic testing
- Fertility test & semen evaluation



### Ovine Johnes Disease – test pooled faeces by PCR +/- antibody in blood

- OJD is caused by a bacteria, MAP Mycobacterium avium paratuberculosis
- Causes chronic wasting & early culling.
- OJD in >60% of flocks
- Vaccination with Gudair useful to reduce shedding & clinical cases (NB check if vaccinated if taking bloodsample to check for Ab)

#### Oflockhealthitd

19



### Border Disease – test blood for Antigen to check not PI

- BDV is a pestivirus similar to BVD in cattle.
- Persistently-infected animals (PI) are a source of infection as they shed virus in all body fluids.
- Pregnant ewes most at risk with the consequence of resorptions, abortions & hairy shaker lambs.





### Oflockhealthitd

20

## CLA (caseous lymphadenitis) – check by physical examination & ELISA on blood

- Caused by a bacteria with a lipid coat *corynebacterium pseudotuberculosis* untreatable with antibiotics
- Sheep get abscesses in head & neck lymph nodes
- Spread by close contact, gathering & at shearing
- Very difficult to remove from farm as bacteria lives in soil for months
- Impossible to distinguish vaccinated animals from naturally infected on blood sample

#### Oflockhealthitd

21

## Sheep Scab – blood sample for ELISA test

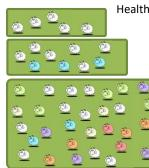
- ELISA detects antibodies to mite antigen.
- Can detect sheep scab infestation within 2 weeks of contact.
- Potential to detect sheep scab before appearance of clinical signs.
- Potential for false-positives from previous resolved infection.





#### Oflockhealthitd

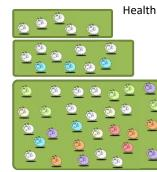
22



Oflockhealthitd



- Health status be measured & evidence-based - maintain status & reduce risk
  - Start by gathering data on your own flock to establish your status.
  - Don't panic or knee-jerk.
    If necessary, maintain a hierarchy within your flock.
  - Be aware of the wider hierarchy & purchase with care.



- Health status be measured & evidence-based - maintain status & reduce risk
  - Your status is equivalent to the worse flock you purchase from.
  - Not necessary to test everything on arrival if purchasing from flocks that post mortem all deaths


## - <mark>OPA</mark>

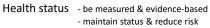
- Maedi Visna (MV)
- Johnes Disease (OJD)
- Caseous Lymphadenitis (CLA)

Oflockhealthitd









DATA is essential with transparency to maintain reputation



- Health status - Medicine use (- urgent need!)

Oflockhealthitd

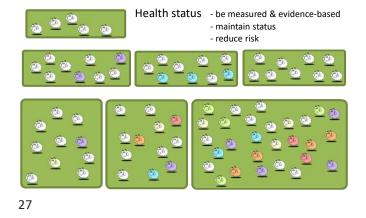
25




MEDICINEHUB www.medicinehub.org

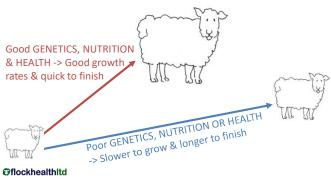
Ensuring the sale of high quality, healthy & disease-free rams







28



29